

# European Cancer Inequalities Registry

Research

#### Agnieszka Kinsner-Ovaskainen

Event: "Treating cancer: the EU's commitment to tackling cancer inequalities"

Rome, 28 October 2024

## Joint Research Centre (JRC)

- European Commission
- Supports EU policies with scientific evidence
- Independent from any economic interest
- 2800 staff > 75% scientists



## Knowledge Centre on Cancer



- Flagship initiative of the Europe's Beating Cancer Plan
- Fosters independent scientific alignment, coordination and support to EC cancer-related policies and activities
- Launched in 2021



## European Cancer Inequalities Registry (ECIR)



Launched on 2 February 2022

#### Flagship 9 of Europe's Beating Cancer Plan

"will identify trends, disparities and inequalities between Member States and regions. Alongside regular qualitative assessments of the country-specific situation, the Registry will identify challenges and specific areas of action to guide investment and interventions at EU, national and regional level under Europe's Beating Cancer Plan."



### The ECIR website



News: Highlight topics of interest

**Data tool**: explore / compare indicators by 8 inequality dimensions

**Country Cancer Profiles**: trends and inequalities for each country EU27, Norway and Iceland

Overarching analytical Report: compare inequalities policies and actions across countries

Cancer Inequalities Factsheets: data not meeting the criteria to be included in the data tool topic of interest and/or highlight topic of interest

https://cancer-inequalities.jrc.ec.europa.eu



### The ECIR Data Tool: Roadmap and Annex

#### The ECIR Data Tool Roadmap

- Background
- Data Sources
- Data Quality criteria
- Data presentation
- Annex: Indicators which will be included and date of inclusion





### The ECIR Data Tool: Quality criteria

#### The ECIR Data Tool Quality criteria:

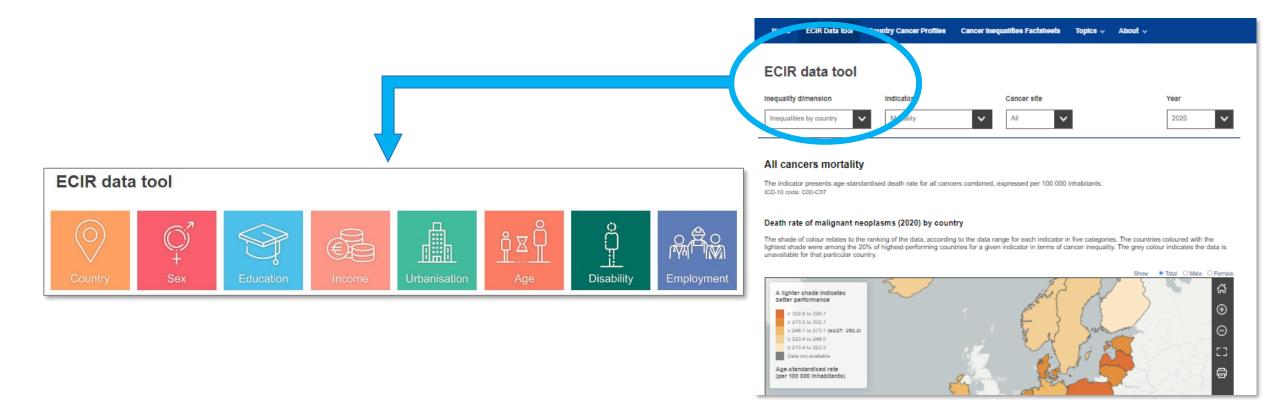
#### The data considered should be:

- available for at least 65% of the 29 European countries (n=19),
- authorised to (re-)use,
- standardised within and between population groups,
- collected using harmonised data collection techniques,
- containing detailed, quality descriptions of the data collection process (metadata),
- relatively recent, representing the last 6 years (i.e. for the last available data point or estimate).





### The ECIR Data Tool: Level 1- Dimensions

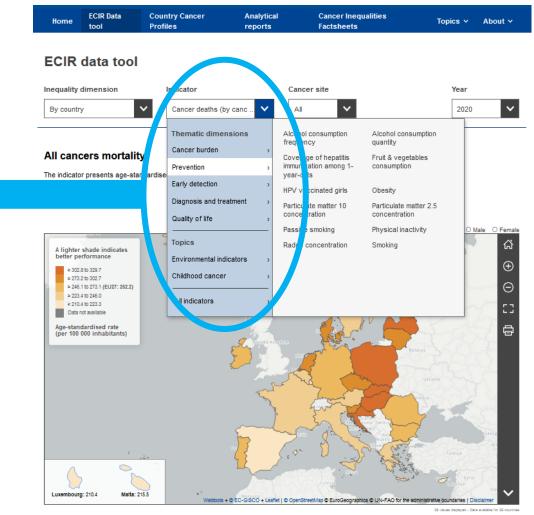




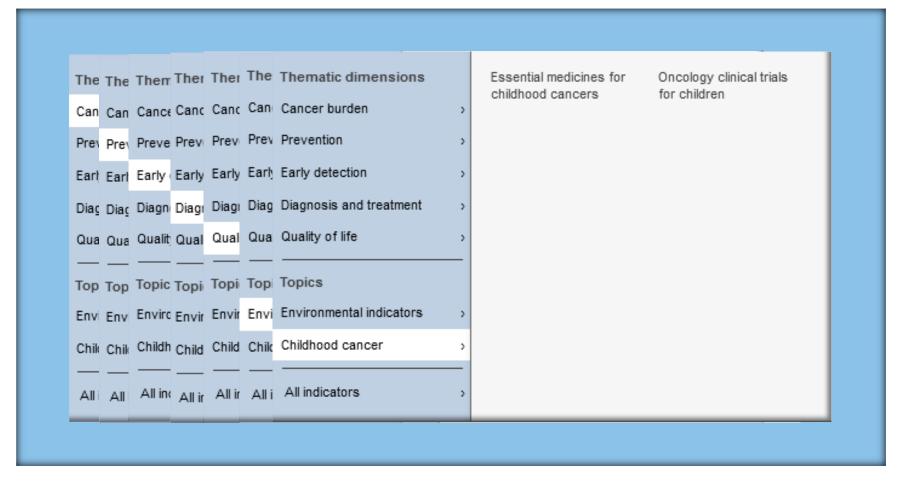
### The ECIR Data Tool: Level 2- Indicators

#### **Groups of indicators:**

- Cancer burden
- Prevention
- Early detection
- Diagnosis and treatment
- Quality of life
- Environmental indicators
- Childhood cancer

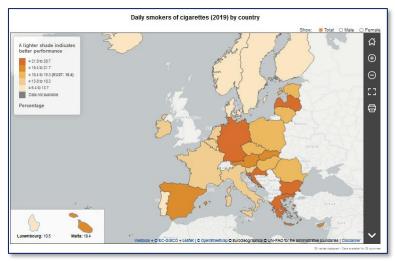


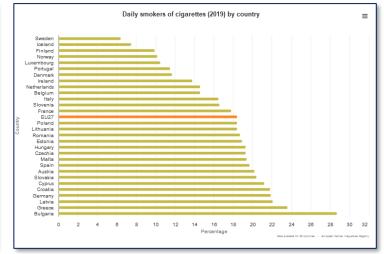
### The ECIR Data Tool: Level 2- Indicators

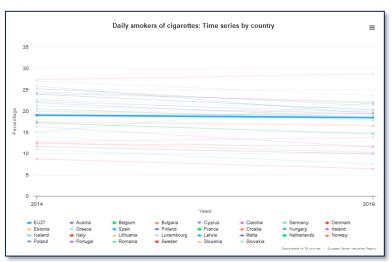


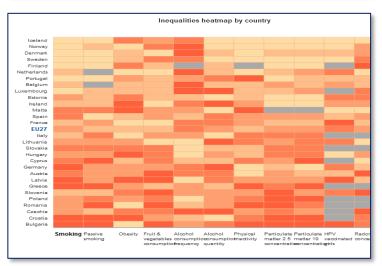


## The ECIR Data Tool: data presentation











- Print
- Download:
  - picture
  - pdf
  - csv, xls



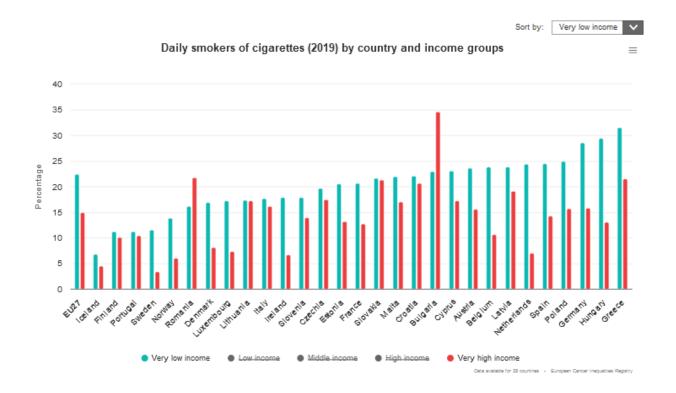
## Example: smoking by income



5 categories: very low / low / middle / high / very high income (= quintile groups of equivalised income)



### Example: smoking by income



- The indicator: proportion of people who smoke (manufactured and hand-rolled) cigarettes daily
- Smoking: biggest preventable risk factor for cancer, causing at least 15 different cancer types.
- Number of cigarettes a day and the lifetime duration of smoking increase cancer risk




### Cancer Inequalities Factsheets

The factsheets provide a unique view on specific cancerrelated inequalities in the European Union:

- Socioeconomic inequalities in cancer mortality
- Liver cancer inequalities in Europe and the role of viral hepatitis
- Colorectal and breast cancer screening in Europe
- Childhood cancers
- Effect of environmental factors on cancer in Europe









### Future ECIR developments


- Continue expanding the data tool with new indicators
- Publication of the Country Cancer profiles February 2025, with companion report and performance indicators
- Data collection studies:
  - access to cancer care for vulnerable groups and people with disabilities
  - quality of life study



### New ECIR Data Tool Roadmap


New Roadmap and Annex 2024-2025 will publish 52 new indicators including:

- Cancer prevalence
- Mortality by NUTS2
- Reimbursement / coverage of cancer medicines
- Implementation of tobacco policies and additional breakdowns for risk factor indicators
- Coverage of cancer registries





### **EC** Initiatives on Cancer



- Council Recommendation for national populationbased screening programmes for **breast**, **colorectal** and **cervical** cancer, updated in Dec. 2022 to include **gastric**, **lung**, **prostate** cancer
- European Parliament and Council asked the
  Commission to develop new guidelines based on
  scientific evidence and quality assurance
  schemes for screening and care
- To address major discrepancies in the quality of care and access to care across EU



### **EC** Initiatives on Cancer







# Thank you



#### © European Union, 2024

Unless otherwise noted the reuse of this presentation is authorised under the <u>CC BY 4.0</u> license. For any use or reproduction of elements that are not owned by the EU, permission may need to be sought directly from the respective right holders.



